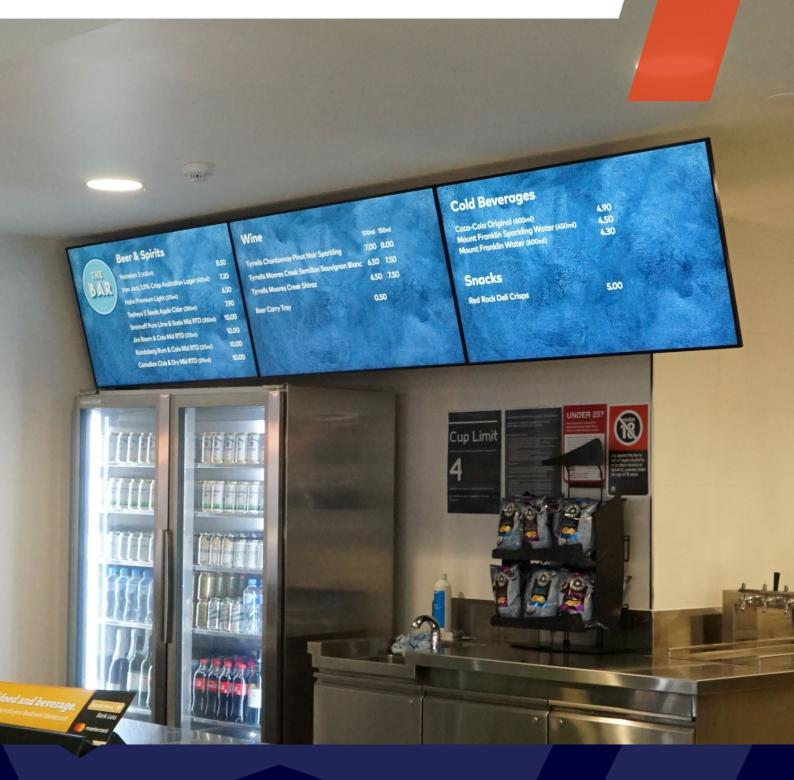
Modular display mounts for menu boards



ATDEC Infinite Mounting Possibilities

atdec.com.au

INFINITE LENGTH

Interconnecting components enable infinite configurations.

Menu boards are ideal for quick-service restaurants and environments where displays have to be prominently positioned for critical information delivery. Lightweight yet durable aluminium rails can be connected together or cut to length to suit specific project requirements.

WALL-MOUNTED



VERSATILE

CEILING-MOUNTED

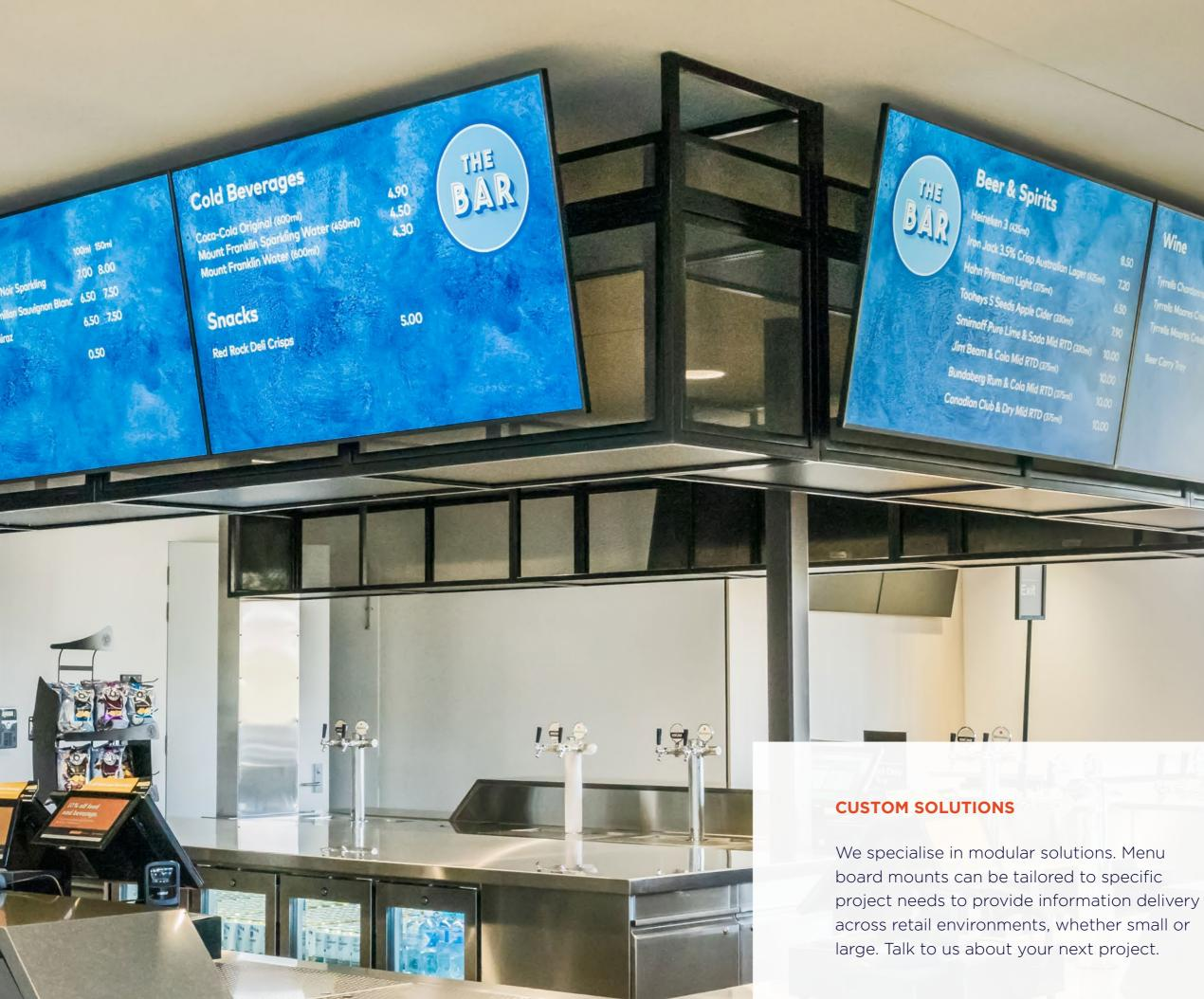


LANDSCAPE OR PORTRAIT ORIENTATION

Wall or ceiling-mounted options for any display size and orientation.







Phone: +61 2 8729 5000 | Email: support@atdec.com

atdec.com.au

Wine

rels ou

PURPOSE DESIGNED

For specific project requirements

Infinite length

Achieve the desired length by combining any of four available aluminium extrusion lengths -480mm, 680mm, 1250mm or 1750mm or cutting them to your specific requirements.





Choice of VESA brackets

Five VESA bracket options will accommodate any display size up to 50kg in portrait or landscape orientation. Tilting or fixed angle brackets are available to achieve the optimal viewing angle.



ADB-B900F

Fixed angle 900 VESA bracket. for large displays and portrait installations.



ADB-B400F

Fixed angle 400 VESA bracket. for medium displays.





ADB-B200T

Tilting angle 200 VESA bracket. for small displays.

ADB-B400T

Tilting angle 400 VESA bracket for medium displays.





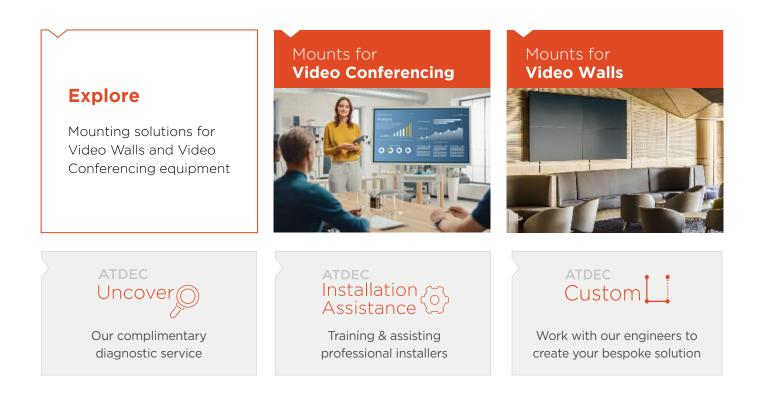
ADB-B400M

Fixed angle 400 VESA bracket with micro adjustments for medium displays.

We specialise in **modular mounts**

Contact us today

If you have specific requirements or need expert advice, we'd love to help. Our team of engineers will work with you to create the optimal solution for your project.



Atdec Pty Ltd ABN: 16 085 512 358

Suite 3 Level 2 16 Giffnock Avenue Macquarie Park NSW 2113 Australia Phone: +61 2 8729 5000 Email: support@atdec.com

atdec.com.au